### Mark Headley District 6 Engineer

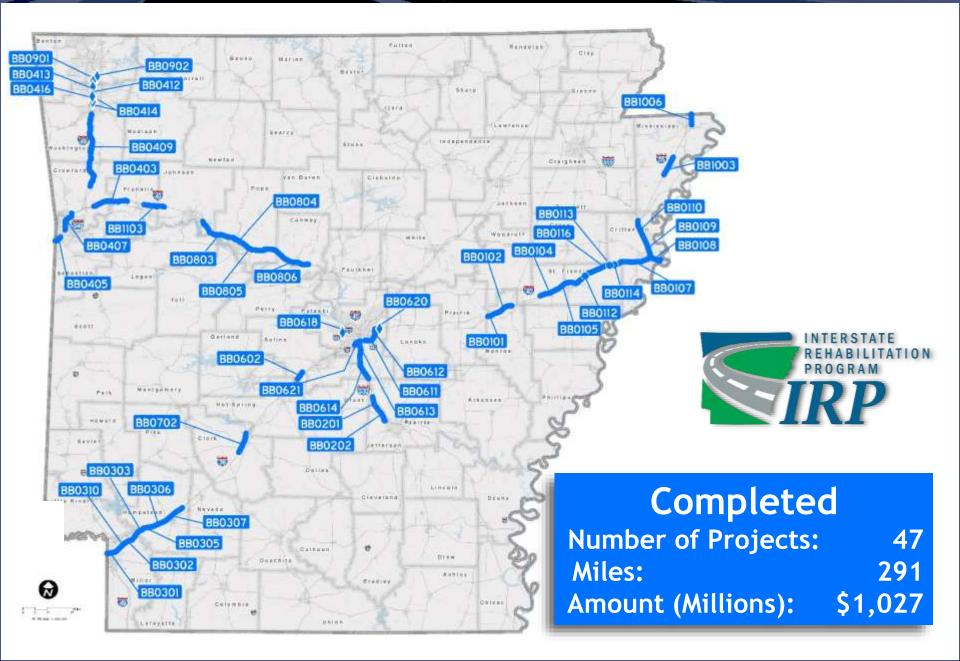


Little Rock Engineer's Club Monday, December 16, 2019

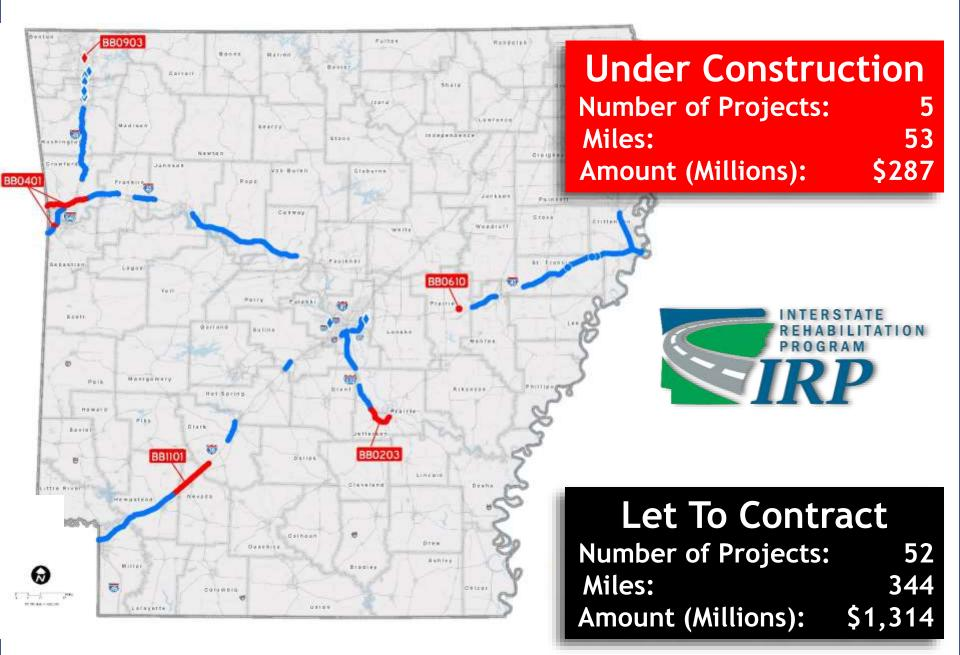


# Statewide Program Updates

### **Interstate Rehabilitation Program**



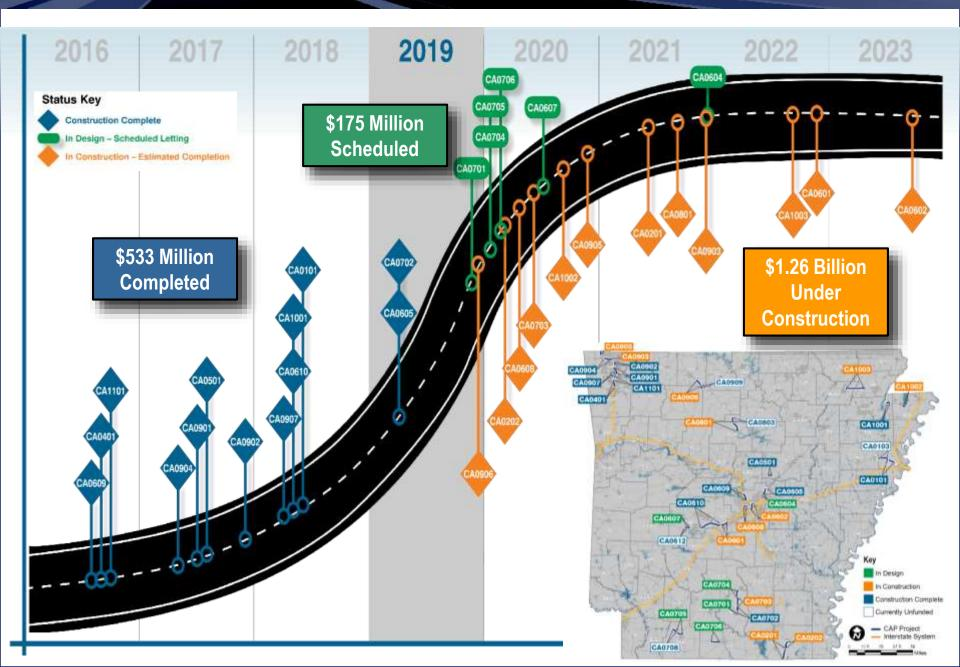
### **Interstate Rehabilitation Program**



### **Interstate Rehabilitation Program**



### **Connecting Arkansas Program**

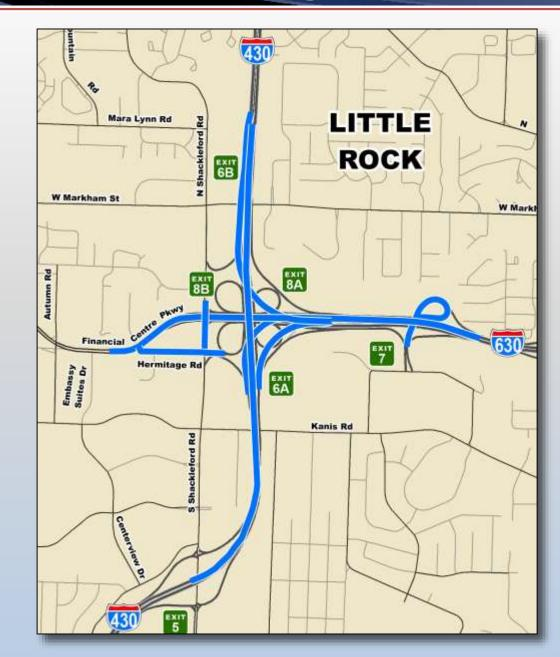




# Local Updates



### **Big Rock Interchange**



#### **Completed**

3 Projects \$120 Million



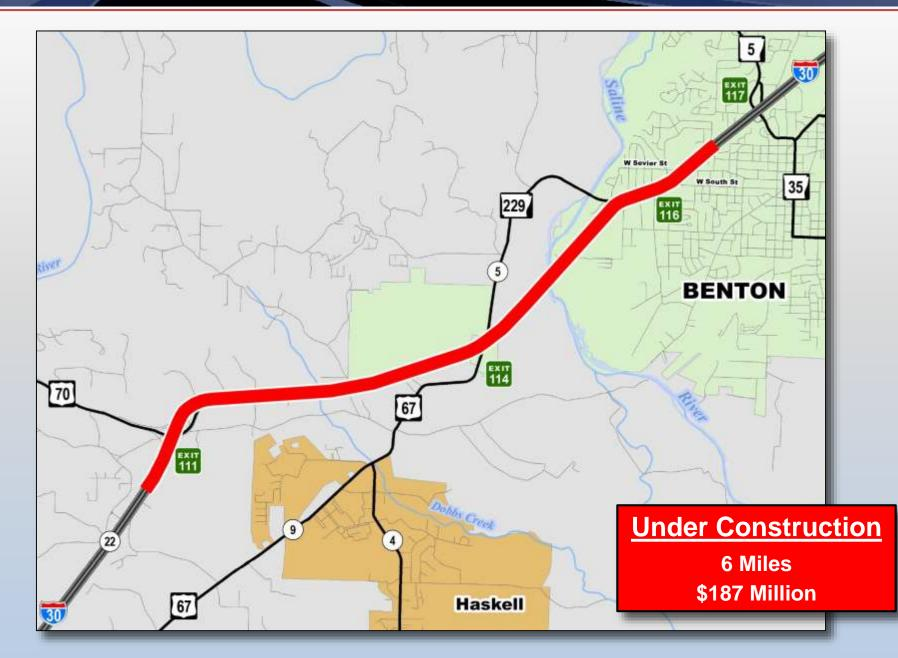
### **30 Crossing**

#### **Scheduled**

1 Project 7 Miles Estimated \$500-600 Million



### **Interstate 30**



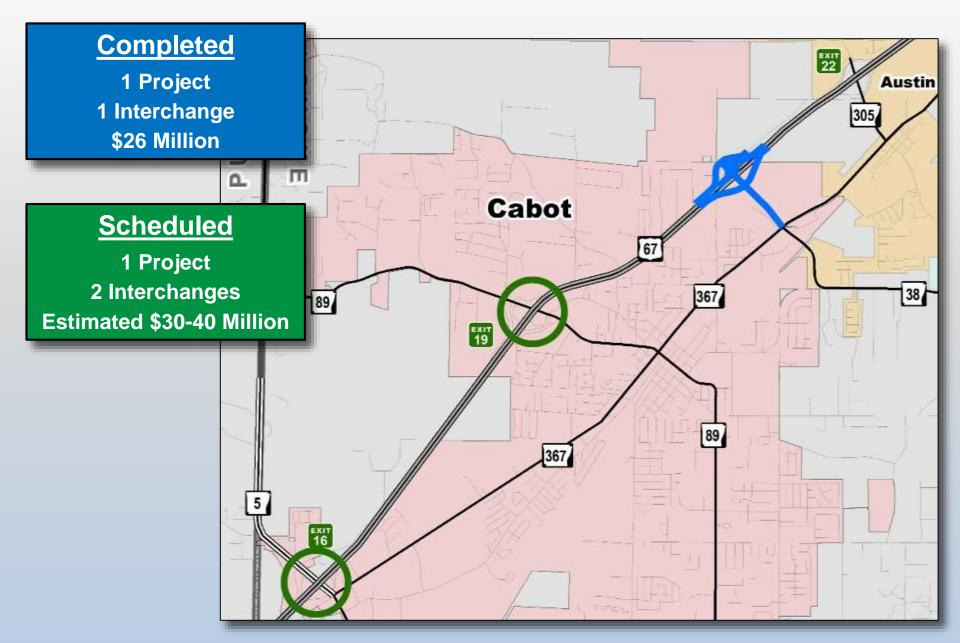


### **Interstate 630**





## U.S. Highway 67



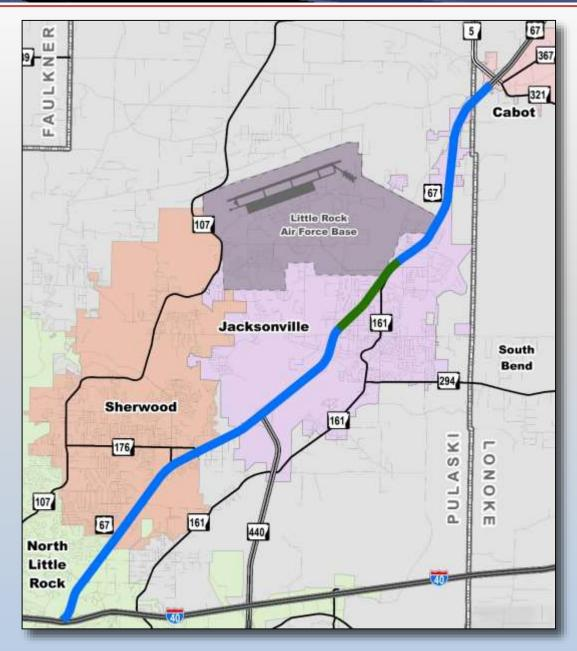


## U.S. Highway 67



#### **Scheduled**

1 Project 2 Miles Estimated \$75-100 Million



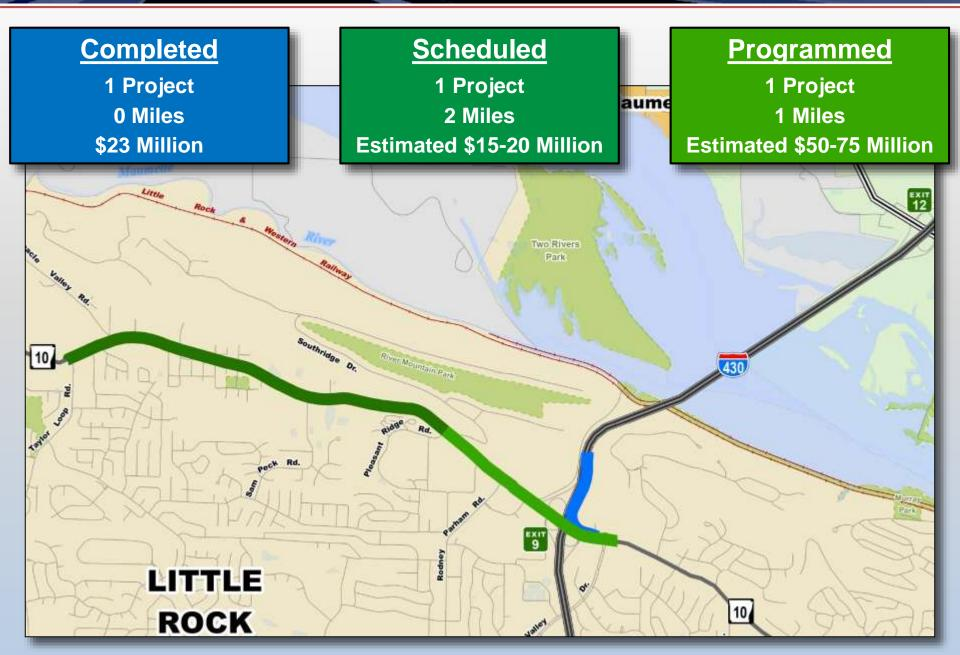


### U.S. Highway 70

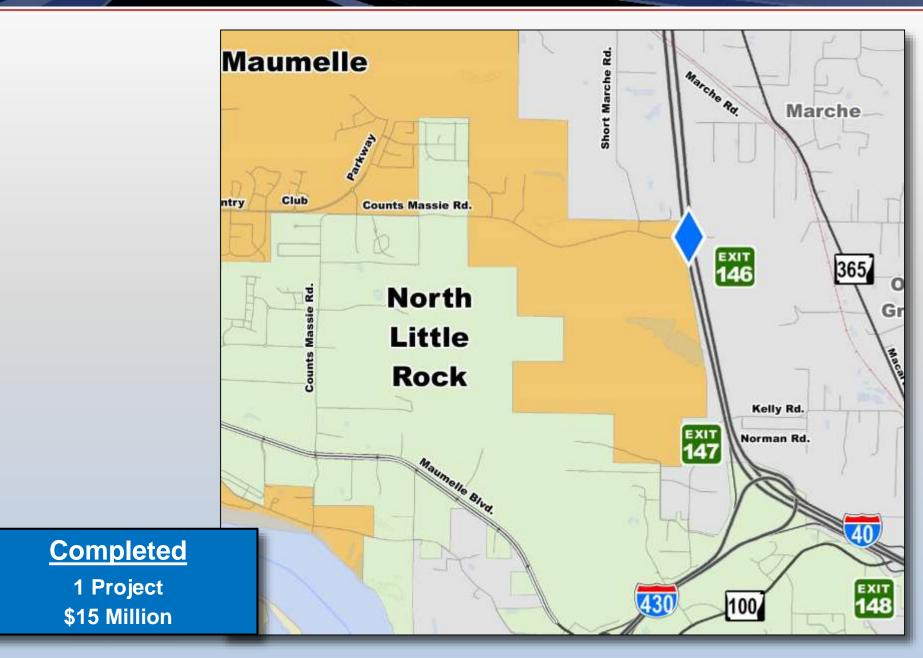
<u>Completed</u> 18 Miles \$79 Million



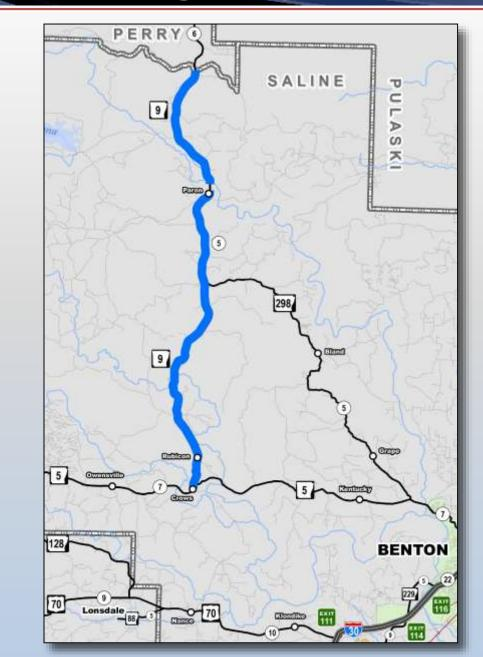




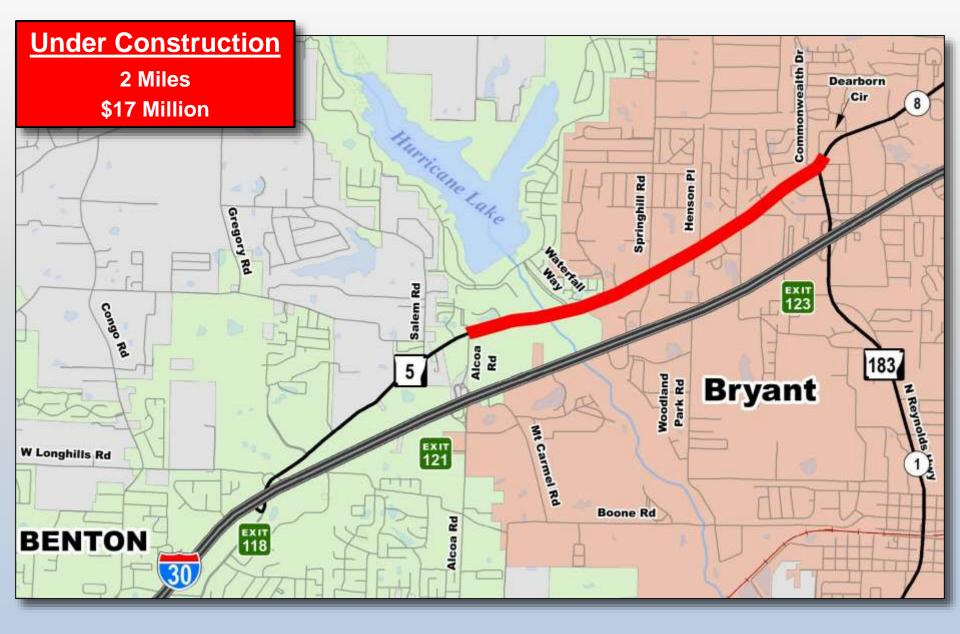
### **Interstate 40**





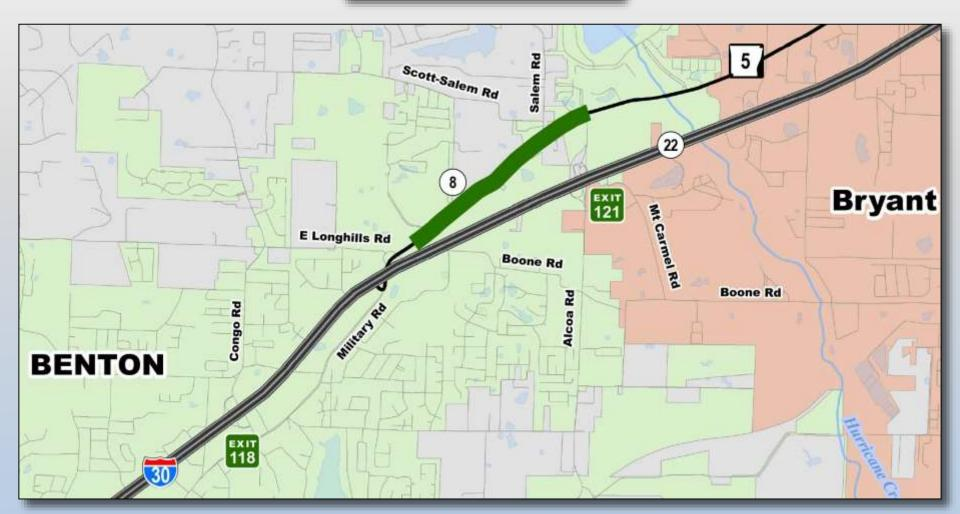


<u>Completed</u> 17 Miles \$9 Million



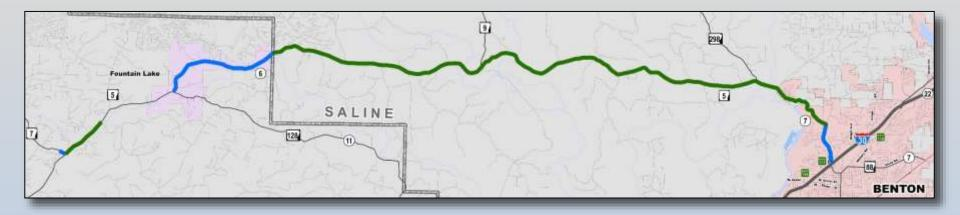






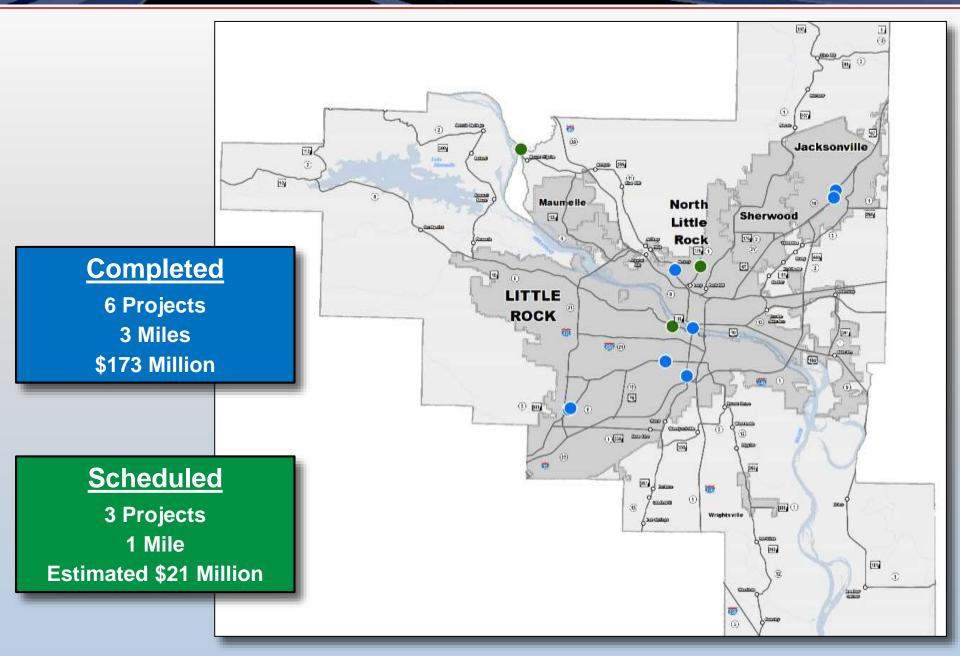




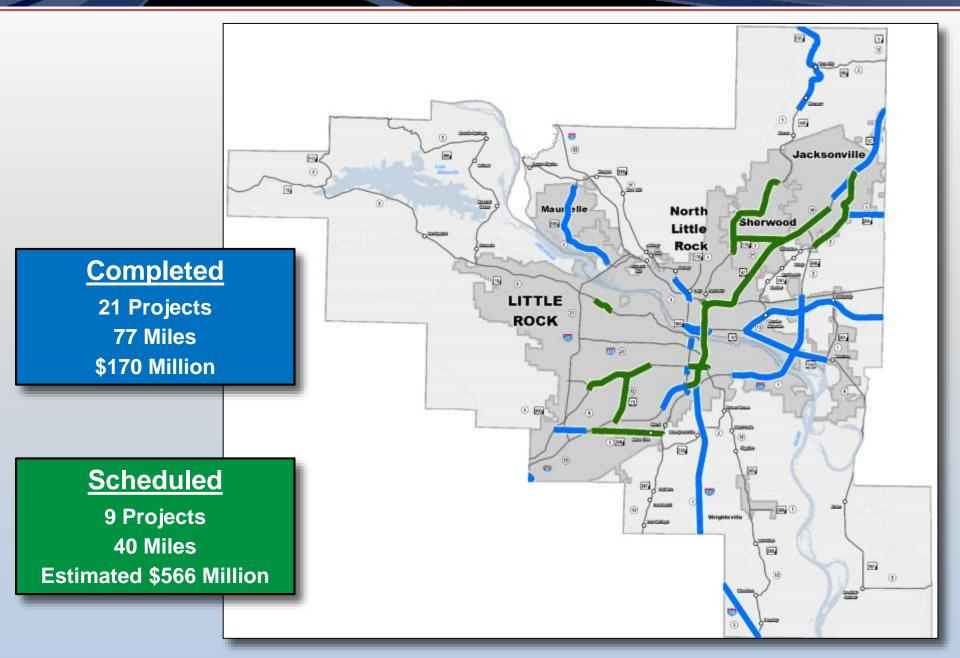




## Bridge Replacement – Pulaski Co.



**Pavement Preservation – Pulaski Co.** 





# Pulaski County

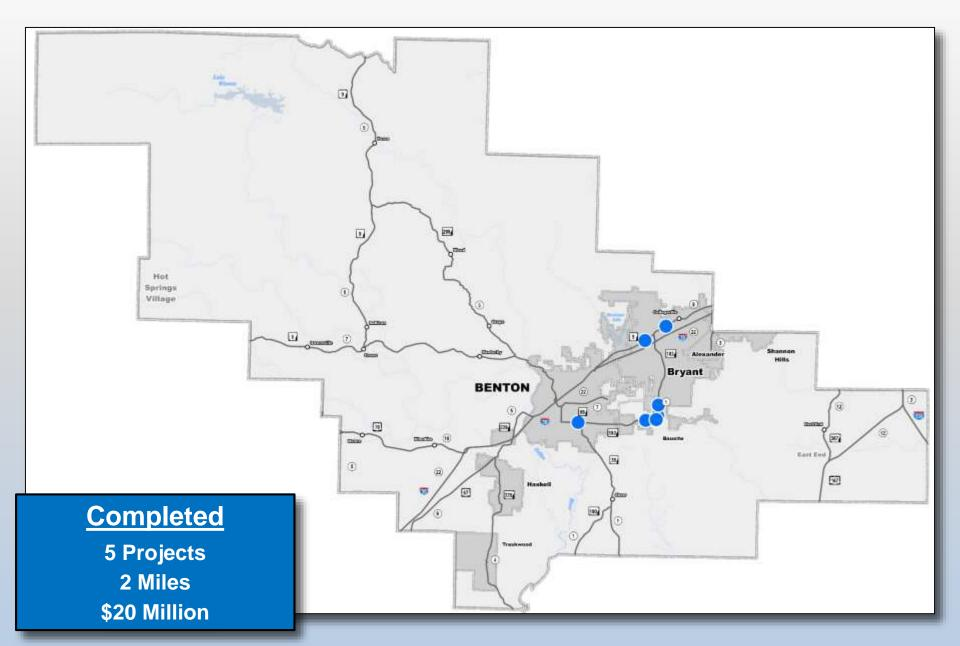
# Received \$14.1 Million to date Projected to Receive \$9.2 Million Total \$23.3 Million (Ending in 2023)



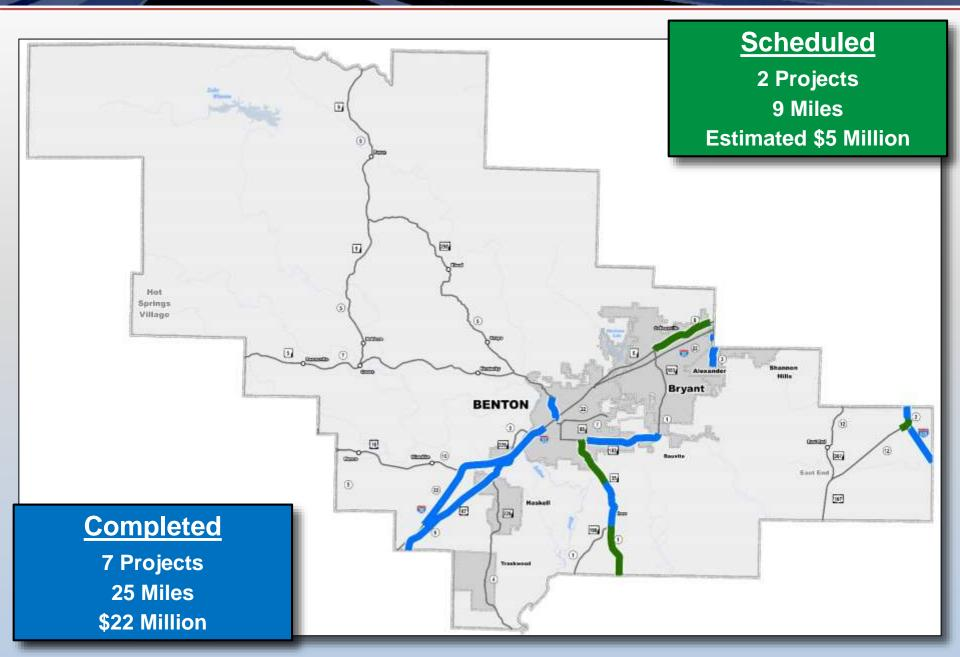
# <u>City of Little Rock</u> Received \$23.8 Million to date Projected to Receive \$15.6 Million Total \$39.4 Million (Ending in 2023)



### Bridge Replacement – Saline Co.



### **Pavement Preservation – Saline Co.**





# **Saline County**

# Received \$6.1 Million to date Projected to Receive \$4 Million Total \$10.1 Million (Ending in 2023)



# **City of Benton**

Received \$3.8 Million to date Projected to Receive \$2.5 Million Total \$6.3 Million (Ending in 2023)



# Funding Updates



### Motor Fuel Tax

Electric and Hybrid Vehicle Registration Fees

Casino Revenue

# Total to ARDOT

\$58 Million

\$ 2 Million

\$35 Million

\$95 Million



# **Proposed Constitutional Amendment**

General Election Ballot – November 2020 ½-Cent Sales Tax Permanent after SFY 2023 Will <u>Continue</u> to Provide **\$205 Million** to ARDOT Annually Will <u>Continue</u> to Provide **\$43 Million** to Cities Annually Will <u>Continue</u> to Provide **\$43 Million** to Counties Annually

Failure of the proposal at the polls will mean a reduction in funding to ARDOT, cities, and counties.

# Plan Summary

# Act 416 of 2019



(Immediate Funding dedicated to System Preservation)

# **Proposed Amendment**



(Funding for System Preservation plus Capital Projects beginning in SFY 2024)

# **Total to ARDOT**

# \$300 Million

# Annual Revenue Available

If the Constitutional Amendment passes, Annual Revenue Expected to be Available Beginning in SFY 2024 (July 2023):

Act 416 of 2019\$Proposed Amendment\$Current Construction Program\$

- \$ 95 Million
- \$205 Million
- \$440 Million

Total Available SFY 2024 \$740 Million

# **Commission-Adopted Plan**

- Pavement Preservation
  \$3.0 Billion
- Bridge Improvements and Preservation \$1.1 Billion
- Interstate Maintenance \$1.0 Billion
- Safety Improvements
  \$ 0.5 Billion
- Capital and Congestion Relief (CAP-2) <u>\$1.8 Billion</u>

10-Year Total \$7.4 Billion

### **Benefits from Additional \$300 Million Per Year**

Provide \$8.2 Billion in Economic Activity over 10 Years\*

Support 3,596 Jobs Each Year\*

Maintain Interstates in a State of Good Repair

Improve Approx. 6,900 Miles of Non-Interstate Highways over 10 Years

Repair/Replace Structurally Deficient and Posted Bridges over 10 Years

Increase Safety Improvements

Implement a Second Connecting Arkansas Program (CAP-2)

\* **Source:** *"The Economic Impacts of an Annual \$478 Million Increase in Arkansas Highway, Street and Bridge Construction Investment,"* prepared by the American Road & Transportation Builders Association (ARTBA), October 2018; data prorated for \$300 million in additional annual revenue.

## **ARDUT** Realities of the Highway Funding Plan

## **Beauty and Benefit**

## 76% of revenue spent on system preservation

### **Discuss and Debate**

24% of revenue spent on capital projects

## **Impact of Failure**

30% revenue reduction for cities / counties



2023 vs. 2024 if Vote Fails

# <u>Turnback to Cities</u> 2023 - \$156 million

2024 - \$113 million Nearly a 30% Reduction



# <u>Turnback to Counties</u> 2023 - \$156 million 2024 - \$113 million *Nearly a 30% Reduction*




### **Moving Forward: The Roads & Bridges Coalition**





**Business matters.** 





ARKANSAS IKUCKING





Arkansas Chapter of ATSSA SAFER ROADS SAVE LIVES







Arkansas

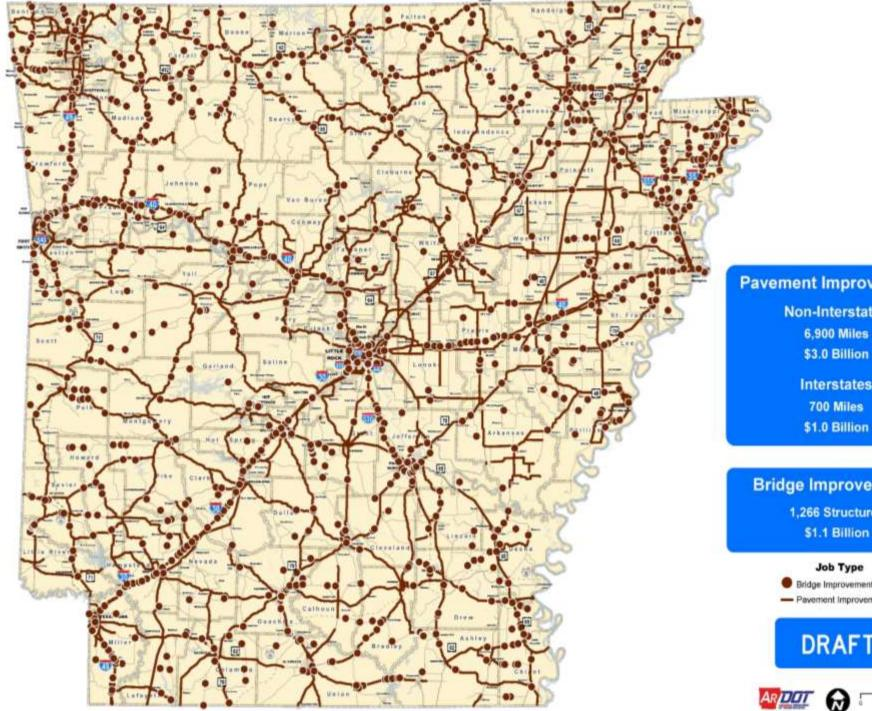
**7he POULTRY FEDERATION** 

AGCARKANSAS



# **Long-Term Revenue Available**

# 10-Year Program\$ 7.4 Billion20-year Program\$14.8 Billion



#### **Pavement Improvements**

- Non-Interstates 6,900 Miles \$3.0 Billion
  - Interstates 700 Miles

#### **Bridge Improvements**

1,266 Structures

\$1.1 Billion





### **Congestion Relief**

Route	Termini	Average Daily Traffic	Amount (x \$1 Million)
I-30	Texas State Line – Interstate 49 (Texarkana)	38,000	\$ 20
I-30 & I-40	Central Arkansas	120,000 - 125,000	\$350
I-40	North Little Rock to West Memphis (Selected Sections)	35,000 - 42,000	\$475
I-430	Interstate 30 to Interstate 40	88,000	\$ 30
I-630	Operational Improvements	112,000	\$ 40
Hwy. 5	State Highway 183 to Pulaski County Line	12,000	\$ 25
Hwy. 10	Greenwood Bypass	14,000	\$ 25
Hwy. 10	Chenal Parkway – East (Selected Sections)	42,000	\$ 25
Hwy. 22	Fort Smith to Charleston (Selected Sections)	8,300	\$ 25
Hwy. 49	Paragould to Marmaduke	6,000	\$ 30
Hwys. 65 & 65B	U.S. Highways 65 & 65B – Harrison (Selected Sections)	27,000	\$ 60
Hwy. 65B	Conway Area (Selected Sections)	18,000 - 39,000	\$ 50
Hwy. 100	Counts Massie Rd. to Interstate 430	53,000	\$ 20
Hwy. 107	General Samuels Rd. to LRAFB	8,600	\$ 10
Hwy. 112	Fayetteville to Bentonville (Selected Sections)	10,000	\$100
Hwy. 165	North Little Rock to England (Selected Sections)	6,800 - 16,000	\$ 20
Hwy. 167	Cave City – North	8,000	\$ 50
Hwy. 270	U.S. Highway 270 Interchanges – Hot Springs	30,000 - 41,000	\$ 45
Various	Jonesboro Area (Selected Sections) Eastern Bypass & U.S. Highway 49	4,000 – 12,000 & 40,000	\$ 50
		Total	\$1,450

### **Capital Improvements**

Route	Termini	Average Daily Traffic	Amount (x \$1 Million)
Future I-49	State Highway 22 to Interstate 40 (Two Lanes)	5,000 - 10,000	\$270
Future I-49	"Y" City to South of Greenwood (Two Lanes)	3,000	\$270
Future I-69	Interstate 69 (Including Connector) (Selected Sections) (Two Lanes)	3,000 - 15,000	\$150
Hwy. 7	Arkadelphia to Hot Springs (Selected Sections)	5,400 – 6,300	\$ 35
Hwys. 62, 63 & 412	Huntsville to Black Rock (Selected Sections)	3,500 - 11,000	\$100
Hwy. 64	Wynne – East (Selected Sections)	5,000	\$ 30
Hwy. 65	Clinton to Harrison (Selected Sections)	5,600 – 7,500	\$90
Hwy. 67 (Future I-57)	Walnut Ridge to Missouri State Line (Selected Sections)	3,300 - 12,000	\$180
Hwy. 82	Texarkana to Lake Village (Selected Sections)	1,600 – 5,200	\$160
Hwy. 270	U.S. Highway 71 to Hot Springs (Selected Sections)	1,100 - 4,900	\$ 55
Hwy. 612	U.S. Highway 412 West to State Highway 112 (Springdale Bypass)	5,000	\$100
Hwy. 612	Interstate 49 to State Highway 265 (Springdale Bypass)	5,000 - 10,000	\$80
TBD	XNA Airport Connector	3,500	\$ 30
		Total	\$1 <i>,</i> 550







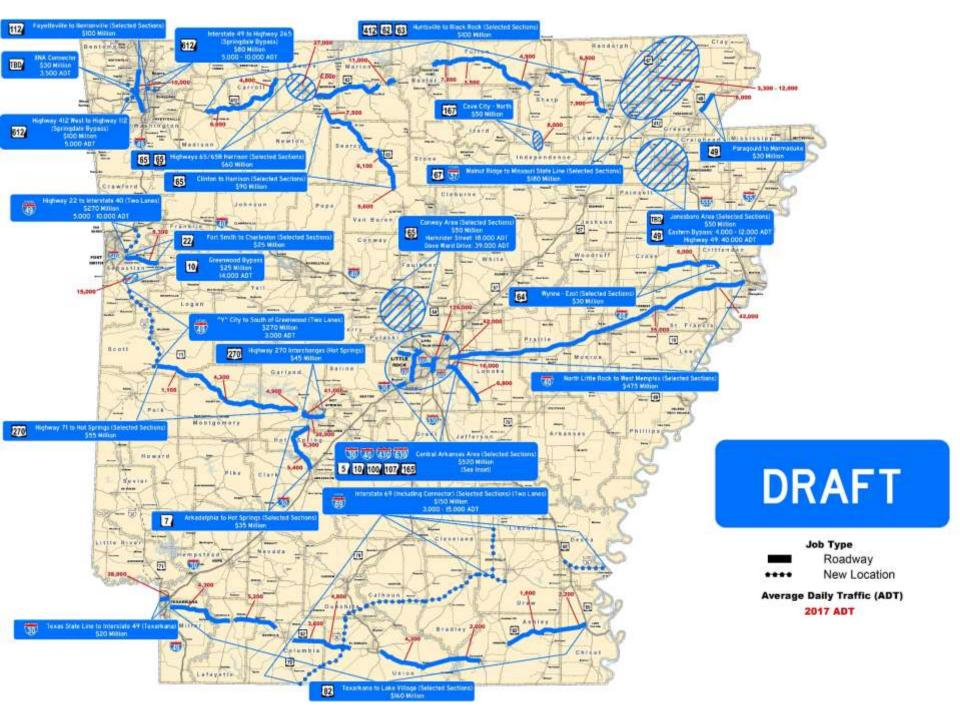




# **Potential Projects CAP-2**

- Congestion Relief
  \$1.45 Billion
- Capital Improvements
- Local Congestion Relief & Partnering
- ROW Acquisition & Utility Relocation

- \$ 1.55 Billion
- \$ 0.50 Billion
- \$ 0.10 Billion
- 20-Year Total \$3.60 Billion





# Questions?